



Contact Information:

Pipe-Tytes Inc.

i ipo i ytoo ii	18.		
Address:	9050 16th Street, Vero Beach FL 32966		
Website:	www.pipetytes.com		
Email:	sales@pipetytes.com		
Phone:	1-772-770-3200, if in US, 1-800-325-8739		
Fax:	1-772-770-6200, if in US, 1-866-576-6200		

- Manufacturing in the US since 1978.
- Please contact us for representative & wholesaler locations.
- Available (free): Product literature, samples & counter displays.
- Refer to local plumbing code before using our products.
- Products listed with Underwriters Laboratories: PipeTytes Insulators for Metal Studs Add-A-Hangers

#### Items available:

<u>Part #</u> 503TR 753TR 1003TR	Description 1/2" Add-A-Hanger 3/4" Add-A-Hanger 1" Add-A-Hanger	<u>Quantity per bag</u> 25 25 25 25	Page # 3-4 3-4 3-4
500P	1/2" Pipe-Tytes	100	5
750P	3/4" Pipe-Tytes	100	5
1000P	1" Pipe-Tytes	100	5
505SC	1/2" Suspension Clamp	100	7
705SC	3/4" Suspension Clamp	50	7
1005SC	1" Suspension Clamp	50	7
2125SC	1-1/4" Suspension Clamp	25	7
3155SC	1-1/2" Suspension Clamp	25	7
4275SC	2" Suspension Clamp	10	7
504PC 704PC 1004PC 2124PC 3154PC 4250PC	1/2" Pipe Clamp 3/4" Pipe Clamp 1" Pipe Clamp 1-1/4" Pipe Clamp 1-1/2" Pipe Clamp 2" Pipe Clamp	100 50 50 25 25 10	6 6 6 6 6
ET5 A601 A602 A603 A604 A606	Metal Stud Punch Frame for ET5 Lever for ET5 Link Die Cutter	1 1 1 1 1	11 11 11 11 11 11
TK400	Toilet Kart	1	9-10
WMTO2015	Wall mount toilet orientation cradl	e 1	8

# pipe-tytes.



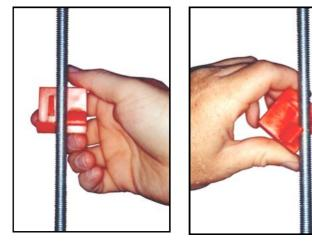
## ADD-A-HANGER


### SIMPLEST WAY TO RUN PIPE


Use with copper or cpvc tubing. Attach tubing to 3/8" new or existing all thread rod. One piece design that attaches anywhere on rod. Meets UL2043 plenum rating. Tubing is secure and protected from sharp metal edges. Eliminates pipe rattle and electrolysis.

FUNCTION: To hang copper or cpvc tubing from 3/8" threaded rod. Based on an industry average of \$8-\$12 (parts and labor) to install one threaded rod and hanger, Pipe-Tytes' Add-A-Hanger will save you up to 90% of the cost to hang an additional pipe.

HOW THEY WORK: The Add-A-Hanger twists on & off. Fine vertical adjustments can be made by turning the hanger around the rod like a nut. Pipes can snap in and out. Hangers should be spaced no more than 5 feet apart. Available for  $\frac{1}{2}$   $\frac{3}{4}$   $\frac{1}{8}$  Tubing and installs on existing or new  $\frac{3}{8}$  threaded rod.







Place Hanger around rod as shown. Then twist until vertical and locked into place. Snap tubing into place.

	SEE BACK PAGE FOR SPECIFICATIONS.	Add-A-Ha <u>CTS</u> 1/2" 3/4" 1"
	r to local plumbing code using this product.	Contact Ir Pipe-Tyte Phone 1-{ Email sal Website

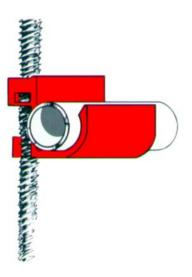
Add-A-Hanger for 3/8" all thread rod			
CTS	Part #	Bagged Quantity	
1/2"	503TR	25	
3/4"	753TR	25	
1"	1003TR	25	
Contac	t Info:		

Pipe-Tytes, Inc. Phone 1-800-325-8739 Email sales@pipetytes.com Website www.pipetytes.com

Page 3

# pipe-tytes<sup>®</sup>

## ADD-A-HANGER SPECIFICATION SHEET



TUBING

Note: Refer to local plumbing code before using this product.



MATERIAL

Meets UL Standard 2043: of Visible Smoke Release for Discrete Products and their accessories installed in Air-Handling Spaces.

DIMENSIONS

MAX. LOAD

### Hangers are used for copper tubing and cpvc tubing.

ITEM #

OD SIZE

|--|

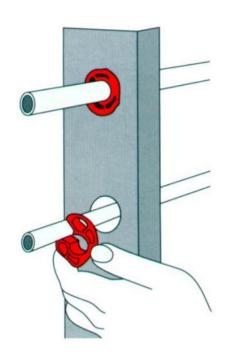


1001110	OD DILL					
1/2 inch	5/8 inch	503-TR	Polyethylene	10 g	1-1⁄2″L x 1-3/8`W x 1-3/8″D	25 lbs.
3/4 inch	7/8 inch	753-TR	Polyethylene	12 g	1-1⁄2″L x 1-5/8"W x 1-3/8″D	25 lbs.
1 inch	1-1/8 inch	1003-TR	Polyethylene	14 g	1-1⁄2″L x 1-7/8″W x 1-3/8″D	25 lbs.

WEIGHT

Add-A-	Hanger for	3/8" all thread rod
<u>CTS</u> 1/2" 3/4" 1"	<u>Part #</u> 503TR 753TR 1003TR	Bagged Quantity 25 25 25 25
Phone Email	ytes, Inc. 1-800-325- sales@pipe	

# pipe-tytes.



## PIPE-TYTES INSULATOR

Pipe-Tytes grommets are made of tough durable plastic that insulates copper or polypipe tubing from metal stud edges.

- Eliminates pipe rattle & electrolysis.
- Isolates the pipe from the metal stud.
- Available for ½" ¾" & 1" copper tubing.
- Off-set hole makes for better pipe alignment.
- Made of tough, durable polyethylene.
- Withstands temps of 180° F.
- For use on all metal studs 18 gauge or lighter.

Physical/Chemical PropertiesMaterialPolyethyleneColorRedTemperature180° F or less.

#### Installation

- 1. Punch 1-11/32" hole in metal stud.
- 2. Place PipeTyte grommet over the pipe and push into the hole. Will not fall out or break. Secures the pipe to the stud either before or after soldering. This feature enables the plumber to fit many pipes together and maintain accurate pipe position before soldering.
- 3. The off-center hole allows you to rotate the PipeTyte grommet in the hole to level or add pitch to the pipe, enabling the pipe to pass by stacks, or rotate back away from drywall screws or nails.





Pipe-Tytes Insulators for metal studs

CTS	Part #	Bagged Quantity
1/2"	500-P	100
3/4"	750-P	100
1"	1000-P	100

Contact Info: Pipe-Tytes, Inc. Phone 1-800-325-8739 Email sales@pipetytes.com Website www.pipetytes.com


# pipe-tytes<sup>®</sup>



## PIPE CLAMP

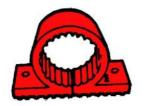
- Used in many applications to stand copper or polypipe tubing away from wood framing.
- Eliminates pipe rattle and electrolysis.
- **Reduces noise transmission**
- Two holes may be used with nails or screws.





Use on top of joist or rafter and under joist or rafter.

Use on pipe chase or on side of stud.



**Physical/Chemical Properties** 

Material Polyethylene	Material	Polyethylene
-----------------------	----------	--------------

Red

Color

Dimensions vary per size.

	Pipe Cla	mp
CTS	Part #	Bagged Quantity
1/2"	504PC	100
3/4"	704PC	50
1"	1004PC	50
1-1/4"	2124PC	25
1-1/2"	3154PC	25
2"	4250PC	10
Contact In Pipe-Tytes		

Phone 1-800-325-8739 Email sales@pipetytes.com Website www.pipetytes.com



# pipe-tytes.




## SUSPENSION CLAMP

Used in many applications to stand copper or polypipe tubing away from wood framing.

- Eliminates pipe rattle and electrolysis.
- Reduces noise transmission
- Two holes may be used with nails or screws.

Attach to stud when running tubing through stud.



Use on top of joist or rafter and under joist or rafter.


### Physical/Chemical Properties

Material F Color F

Polyethylene Red



Use on pipe chase or on side of stud.




	Suspension	Clamp
<u>CTS</u>	Part #	Bagged Quantity
1/2" 3/4" 1" 1-1/4" 1-1/2" 2"	505SC 705SC 1005SC 2125SC 3155SC 4275SC	100 50 50 25 25 10

Contact Info: Pipe-Tytes, Inc. Phone 1-800-325-8739 Email sales@pipetytes.com Website www.pipetytes.com



## pipe-tytes Wall Mount Toilet Orientation Cradle


This is used to get a wall mount toilet in the correct position to enable it to be attached the Toilet Kart for installation. This is only used to install a toilet, not necessary for repairs. The photos show the progression.



Place on Toilet.



Install supplied wing nuts.



Tip Forward.



Forward Position



Ready to install...



Place Toilet Kart on toilet.

Part # WMTO2015

THIS ITEM SHIPS IN 2 PIECES WITH THE NECESSARY BOLTS TO ASSEMBLE.

Page 8



- Attaches securely to toilet in seconds FAST... Folds for compact storage **Speedy installations**
- EASY .... Crank lifts & holds toilet level Fits through narrow doors
- SAFE.... 3 clamps keep toilet firmly fixed Takes the stress off your back Great for wall hung toilets



Three clamps for secure attachment.





# TK-400

#### **TOILET KART**

PART # TK400 Use for 1 piece, 2 piece & wall hung toilets. Max load: 200 lbs. Dim: 40" tall x 22" wide x 18-1/2" deep. Weight: 21 lbs. Manufacturer: Pipe-Tytes, Inc. Phone: 1-800-325-8739 Email: sales@pipetytes.com MADE IN USA Website: www.pipetytes.com



Page 9



toilet R

### **Operation:**

Roll the Toilet Kart to the toilet, 3 clamps attach to the inside of the toilet rim. Once locked against the clamp bar, use the crank to lift the toilet up and hold it stationary above the floor. Roll the toilet where you need it. Fast & easy alignment with closet bolts. Folds to 4 inches wide (see pic on left) for storage or to hang in van. Made in the USA of powder coated steel tubing. Recommended Max Load: up to 200 lbs.

Dimensions: Height: 40 in. Width: 22 in.\* Depth: 18-1/2 in. Weight: 21lbs.

## **Features:**

- For wall mounts, 1 piece, 2 piece: all toilets with a non-sloping rim.
- Two minute assembly: attach legs with a clip.
- Easily lifts and holds the toilet level until you are ready to install.
- Lifts the rim of the toilet up to 20 inches off the ground.
- Tips back for transport over uneven surfaces.
- \*Fits through narrow doors (as small as 19" entry).
- Storage: fold and lock to hang or store. 4" width

### **Benefits:**

- Saves your back = career longevity
- Manpower: multiple toilet setting will be a 1 person job.
- Cleaner Repair Work don't have to set dirty toilet on the floor.
- Safety: reduces the chance of worker's comp claims.
- Speedy Installations

#### Three clamps for secure attachment.



### **TOILET KART**

**PART # TK400** Use for 1 piece, 2 piece & wall hung toilets. Max load: 200 lbs. Dim: 40" tall x 22" wide x 18-1/2" deep. Weight: 21 lbs. Manufacturer: Pipe-Tytes, Inc. Phone: 1-800-325-8739 Email: sales@pipetytes.com Website: www.pipetytes.com



Rotate wheels to inside for narrow entryways.



